## 네 LOGOSOL

# BUILD A BEAUTIFUL HEART BENCH

A fun and simple construction project that results in a comfortable heart-shaped bench.

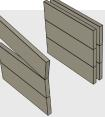
#### **Cutting list:**

6 pcs 28 x 145 x 450 mm (Hearts) 4 pcs 45 x 70 x 380 mm (Legs) 31 pcs 20 x 40 x 1500 mm (Joists)

#### **Build description:**

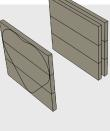
All measurements are approximate and can be adjusted according to needs.

**1.** Glue together three planks with dimensions 28x145x450 mm. Make three sets of these end pieces.

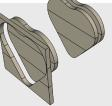


**2.** Draw a heart shape on one of the glued-together end pieces.

**Tip!** Make the heart a little flat on top.




**3.** Cut out the shape with a band saw or jigsaw. Use it as a template for the other two ends and cut these out as well.



**4.** Make four legs with the dimensions 45x70x380 mm. Cut the ends at a 45 degree angle.



Build Template **HEART BENCH** 



### LOGOSOL AB

Arkivvägen 6, 871 93 Härnösand | + 46 611-182 85 | info@logosol.com | logosol.com